
Quality Air Solution



People.
Passion.
Performance.



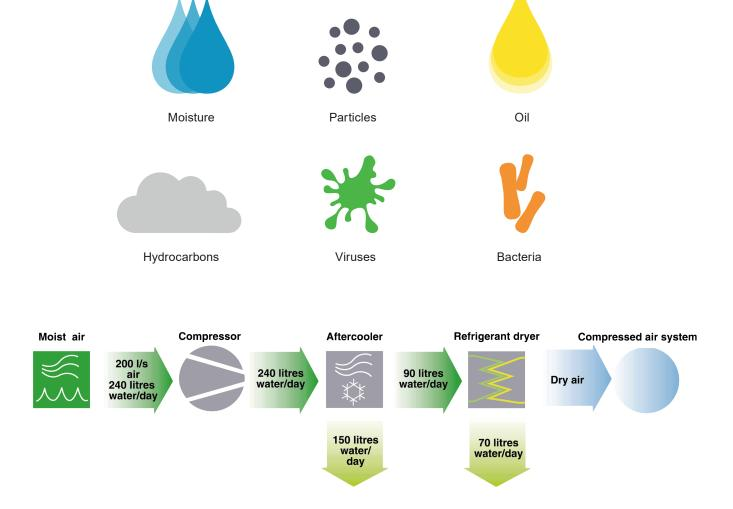
People. Passion. Performance.

Improve your business' productivity, quality and efficiency.



Quality air solutions will allow you to prevent corrosion, leakages, pollution and rust.

A compressor takes humidity and contamination from the intake air, during the compression process. These particles combine with the oil used in the compressor. All these impurities can cause wear and corrosion to the downstream equipments, with potential costly interruption to production, and reduction in the efficiency and service life of the equipment used. To reduce this negative impact, a whole range of Quality Air Solution products have been developed to ensure air quality, increase efficiency and productivity and lengthen the life span of your equipment and tools. In sum, with a range from dryers to filters, you can tackle several quality air problems at once, making them highly recommended components for every successful business.



A compressor that delivers 200 litres of air per second, also supplies approx. 240 litres of water per day if working with air at 20°C. To avoid problems and disturbances due to water precipitation in the pipes and connected equipment the compressed air must be dried. This drying can be achieved by using a reliable Chicago Pneumatic CPX Refrigerant Dryer.



Whichever is your compressed air need, Chicago Pneumatic can successfully help you to achieve the proper air quality class.

Compressed air according to ISO 8573-1:2010

		Solid particles	Wa	nter	Total Oil*	
Purity class	Num	ber of particles pe	er m³	Pressure	dow point	Concentration
	0.1-0.5 Pm 0.5-1.0 Pm 0.1-5.0 Pm		°C	۰F	mg/m³	
0		As scecified by	the equipment us	er or supplier a	ind more string	ent
1	≤ 20.000	≤ 400	≤ 40	≤ -70	≤ -94	84L/Hr
2	≤ 400.000	≤ 6.000	≤ 100	≤ -40	≤ -40	800L/Hr
3	-	≤ 90.000	≤ 1000	≤ -20	≤ -4	
4	-	≤ 20.000	≤ 10.000	≤ 3	≤ 37.4	
5	-	-	≤ 100.000	≤ 7	≤ 44.6	
6		≤ 5 µ _{m-m³}		≤ 10	≤ 50	

^{*}Liquid, aerosol and vapour

A glimpse of some application areas



Conveying

By using Chicago Pneumatic air treatment products you will be able to increase the lifetime of your production plant. Avoid expensive emergency maintenance and ensure easy, fast and reliable production chain.



Pharmaceuticals

For very sensitive applications where top air quality is indispensable, we can provide compressed air at the correct dew point and without solid contaminants giving you peace of mind regarding your production processes. Superior air treatment for superior quality products.



Metalwork

Avoiding water in compressed air and corrosion in the air network or tools is of key importance in the metal industry. Consequently, customers' air quality requirements are ever more strict. Anticipating this trend, we are close to you to always be a step ahead in the market with our innovative solutions.



Food industry

Zero risk at product contamination is a key focus in the food industry which also applies to the compressed air if it is in direct contact with the food itself. For this reason customers need to foresee a proper and complete air treatment system which allows for superior products.

How does CPX dryer work?

Refrigerant circuit

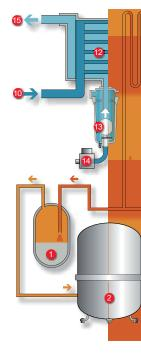
The refrigerant circuit compresses and expands the refrigerant medium in a circular system in order to efficiently transfer heat from the wet compressed air to the atmosphere. The CPX dryer refrigerant circuit is designed as a whole and only uses components of high and reliable quality, supplied by globally recognized manufacturers.

Refrigerant Separator

Ensures that only refrigerant gas can enter the compressor, as liquid would cause damage.

6 Condenser Fan

Efficiently provides constant flow of ambient air to the air condenser (only for air cooled).



2 Refrigerant Compressor

Brings the gaseous refrigerant to a high pressure and a high temperature.

6 Condenser

Cools the refrigerant slightly so that it can change from gas to liquid; refrigerant is more effective in the liquid state.

3 Digital controller

Saves energy by temporarily turning off the condenser fan when the load on the dryer is low.

Capillary Filter

Protects the expansion device from harmful particles.

4 Max. Pressure Switch

Protects by ensuring that the refrigerant gas never exceeds the maximal pressure.

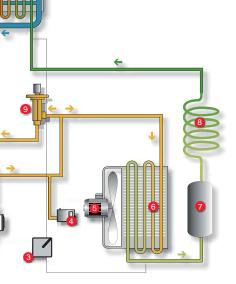
8 Capillary Tube

Reduces the refrigerant's pressure, thereby lowering its temperature and increasing its cooling capacity; the refrigerant is now almost all liquid, with some residual gas. Capillary tubes are expansion devices that are extremely reliable, and stabilize thedewpoint of the dryer.



Air circuit

Wet compressed air flows directly through the CPX dryer's internal 3-in-1 heat exchanger, where in the 3 key dryer functions are combined. Firstly the wet compressed air is cooled down to condensate the moisture, secondly this condensed moisture will be collected and drained out. Finally the dried compressed air is re-heated before it enters the factory's pipework.



Air-To-Air Heat Exchanger

Cools down the air inlet whilst re-heating the outlet air.

Water Separator

Collects and drains out condensate from the cooled air flow.3-in-1 aluminum heat exchangers combine above points 11,12 and 13 making them highly efficient and reliable.

O Hot Gas Bypass

Regulates the amount of refrigerant passing through the air-to-refrigerant heat exchanger, ensuring a stable pressure dewpoint, and eliminating the chance of the condensate freeing.

Automatic Drain

Removes the free water collected in the water separator.

10 Air Inlet

Hot saturated air enters the dryer.

1 Air-To-Refrigerant Heat Exchanger

Transfers heat from the compressed air to the cold refrigerant, forcing water vapor in the compressed air to condense.

1 Air Outlet

Re-heats the outgoing air to prevent condensation on the factory's pipework.

Professional Air Quality for protection of equipment & processes



Professional Air Quality for protection of equipment & processes

The CPX refrigerant dryers guarantee dry and qualitative compressed air which prolongs the lifetime of your equipment and ensures a superior production quality. Water vapour is eliminated, avoiding corrosion in your compressed air network and tools. All in all this lowers your maintenance costs and improves your overall production process for complete peace of mind.

Pressure Dew Point 3-7°C

- High efficiency plate-fin heat exchanger
- Professional water removing function
- · Low relative humidity in outlet air

Professional Energy efficiency

- 50% less energy consumption compared to shell and tube type dryers
- Optimized refrigeration system

Environment Safety

- Low (GWP) global warming potential
- · Low (ODP) ozone depletion potential
- · Energy saving

Reliable

- Industrial grade refrigeration compressor
- Digital controller & PDP display
- Optimised piping with 3 stage leak test





Refrigerant Dryer CPX 30-850

Technical data

50Hz									
		<u></u>		0		Ø	<u> </u>	M	
Model	l/min	cfm	m³/h	Bar	V/Ph/Hz	G	kg	LxWxH	Refrigerant
CPX 30	1000	35	60	13	230/1/50	G3/4"	30	352x430x445	R134a
CPX 50	1500	53	90	13	230/1/50	G1"	32	550x370x800	R134a
CPX 75	2100	74	126	13	230/1/50	G1"	36	550x370x800	R134a
CPX 115	3500	124	210	13	230/1/50	G1"	60	520x500x800	R410A
CPX 160	4500	159	270	13	230/1/50	G1.5"	68	550x600x980	R410A
CPX 200	6000	212	360	13	230/1/50	G1.5"	75	550x600x980	R410A
CPX 250	7500	265	450	13	230/1/50	G2"	85	550x600x980	R410A
CPX 300	9000	318	540	13	230/1/50	G2"	120	900x750x1000	R410A
CPX 380	11500	406	690	13	230/1/50	G2.5"	138	1025x660x1120	R410A
CPX 480	15000	530	900	13	230/1/50	G2.5"	156	1025x660x1120	R410A
CPX 600	17500	618	1050	13	230/1/50	G2.5"	168	1025x660x1120	R410A
CPX 700	22500	794	1350	13	230/1/50	G2.5"	175	1025x660x1120	R410A

60Hz									
		=		0		Ø	0	 	
Model	l/min	cfm	m³/h	Bar	V/Ph/Hz	G	kg	LxWxH	Refrigerant
CPX 30	1000	35	60	13	220/1/60	G3/4"	30	432x354x445	R134a
CPX 50	1500	53	90	13	220/1/60	G1"	36	550x370x800	R134a
CPX 75	2100	74	126	13	220/1/60	G1"	38	550x370x800	R134a
CPX 115	3300	116	198	13	220/1/60	G1.5"	60	520x500x800	R410A
CPX 160	4500	159	270	13	220/1/60	G2"	85	550x600x980	R410A
CPX 200	5700	201	342	13	220/1/60	G2"	85	550x600x980	R410A
CPX 250	7200	254	432	13	220/1/60	G2"	85	550x600x980	R410A
CPX 300	8400	297	504	13	220/1/60	G2.5"	135	1025x660x1120	R410A
CPX 380	10800	381	648	13	220/1/60	G2.5"	135	1025x660x1120	R410A
CPX 480	13800	487	828	13	220/1/60	G2.5"	135	1025x660x1120	R410A
CPX 600	17000	600	1020	13	220/1/60	G2.5"	155	1025x660x1120	R410A
CPX 700	20000	706	1200	13	220/1/60	G2.5"	155	1025x660x1120	R410A
CPX 850	24000	847	1440	13	220/1/60	G2.5"	155	1025x660x1120	R410A

Quality air for high end equipment and process





Robust Structure

Reliable structure due to a robust canopy ensuring a safe installation independently of the environment.



Electronic Controller

Monitor the operations and dew point of your CPX dryer with the electronic controller.



Highly Efficient Heat Exchanger

The highly efficient heat exchanger safeguards your optimized cooling power and lowers pressure drops.



Timer Drain

Reliable timer drain with adjustable drain interval and discharge time.

Correction Factor for conditions differing from the project K = A x B x C

Room Temperature (A)					
Ambient Temperature (°C)	25	30	35	40	45
Multiplication Factor	1	0.91	0.81	0.72	0.62

Operating Temperature (B)							
Inlet Temperature (°C)	25	30	35	40	45	50	55
Multiplication Factor	1	1	1	0.82	0.69	0.58	0.49

Operating Pressure (C)										
Pressure (bar)	5	6	7	8	9	10	11	12	13	
Correction Factor	0.90	0.96	1.00	1.03	1.06	1.08	1.10	1.12	1.13	

Design Condition									
Operating Pressure:	7 bar(100psi)								
Operating Temperature:	35°C								
Room Temperature:	25°C								

Limit Conditions	
Max Operating Pressure	13 bar (118psi)
Max Operating Temperature	55°C
Min/Max Room Temperature	5°C/45°C

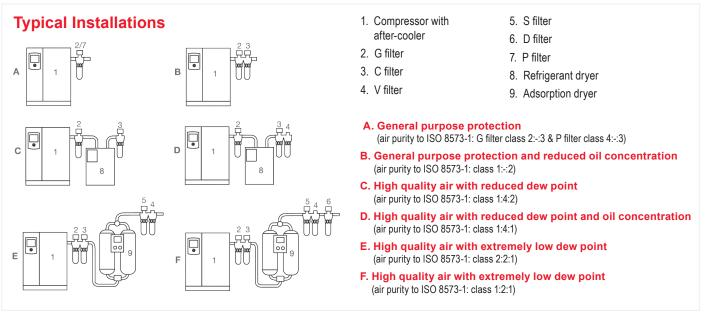




Thorough filtration for complete peace of mind

A unique combination of robustness and efficiency allows our high performance filters to purify your compressed air for complete peace of mind. Whichever your required purity, CP filters come in 6 variants offering a tailored solution for each situation.





CP Filters 43-2430m³/h

Six filter types to cover all purity requirements

G

Coalescing filters for general purpose protection, removing solid particles, liquid water and oil aerosol.

Total Mass Efficiency: 99%.

For optimum filtration, a G filter should be preceded by a water separator.

D

High-efficiency particulate filters for dust protection. Count Efficiency: 99,97 % at Most Penetrating Particle Size (MPPS = 0,06 micron).

A D filter should be preceded by an S filter at all times and is commonly fitted after an adsorption dryer.

S

Particulate filters for dust protection. Count Efficiency: 99,81% at Most Penetrating Particle Size (MPPS = 0,1 micron). An S filter should be preceded by a dryer at all times.

V

Activated carbon filter for removal of oil vapour and hydrocarbon odors with a maximum remaining oil content of 0,003 mg/m³ (0,003 ppm). 1000 hour lifetime.

C

High-efficiency coalescing filters, removing solid particles, liquid water and oil aerosol. Total Mass Efficiency: 99,9 %.

For optimum filtration, a C filter should be preceded by a G filter at all times.

Р

Coalescing and particulate general purpose pre-filter. Removes solid particles, dust, liquid and oil aerosol.

Total Mass Efficiency: 90%.

Several options to tailor the filtration to your needs



- Pressure gauge
- Dry contact mounted on the differential pressure gauge to give remote indication of the cartridge replacement



- Pressure indicator
- Serial Connection Kit allows easy mounting on filters in series
- Wall mounting kit to simplify the installation



 Quick coupling for easy connection to fix an intelligent drain with no loss of compressed air

Filter type		omina apacity			imum ssure	Connections/ port thread	Dimensions		Free space for cartridge replacement	Weight	
			, 				Α	В	С	D	
	I/min	m3/h	cfm	bar	psi	G	mm	mm	mm	mm	kg
FILTER 45	720	43	25	16	232	3/8"	90	21	228	75	1
FILTER 90	1500	90	53	16	232	1/2"	90	21	228	75	1,1
FILTER 125	2100	126	74	16	232	1/2"	90	21	283	75	1,3
FILTER 180	3000	180	106	16	232	3/4"	110	27,5	303	75	1,9
FILTER 180	3000	180	106	16	232	1"	110	27,5	303	75	1,9
FILTER 290	4800	288	170	16	232	1"	110	27,5	343	75	2,1
FILTER 505	8400	504	297	16	232	1 1/2"	140	34	449	100	4,2
FILTER 685	11400	684	403	16	232	1 1/2"	140	34	532	100	4,5
FILTER 935	15600	936	551	16	232	1 1/2"	140	34	532	100	4,6
FILTER 1295	21600	1296	763	16	232	2"	179	50	618	150	6,9
FILTER 1295	21600	1296	763	16	232	2 1/2"	179	50	618	150	6,9
FILTER 1890	31500	1890	1112	16	232	3"	210	57	720	200	11,0
FILTER 2430	40500	2430	1430	16	232	3"	210	57	890	200	12,6

^{*} Reference condition: pressure 7 bar (102 psi). Maximum operating temperature of 66°C, and 35°C, only for V series. Minimum operating temperature of 1°C. For partnumbers please contact your local customer center







CED320

1/2"

6mm

15bar

Automatic drains Max Nominal Inlet Outlet Min Temp Max Temp Model Capacity Pressure Discharge CFD85 1/2" 6mm 16bar 1.5°C 85°C 22ml 84L/Hr CZD100 1/2" 800L/Hr 1/2" 16bar 1.5°C 85°C 90ml Max Inlet Outlet Model Min Temp Max Temp Voltage Pressure

1.5°C

Supply with 1.2 meter lead

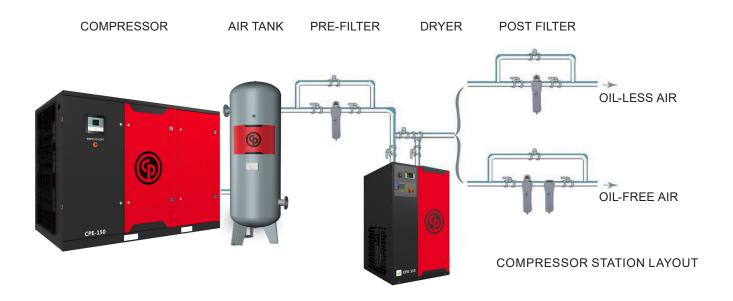
55°C

230V/1P/50-60Hz



Oil water	Oil water separator													
Madal		Nominal Fl	OW	Inlet	Outlet	Dimension								
Model	l/min	m3/h	cfm	"	mm	L×W×H(mm)								
OSD 20	2000	120	71	1/4"	10	140×140×240								
OSD 35	3500	210	124	1/2"	20	215×257×500								
OSD 105	10500	630	371	1/2"	20	345×282×654								
OSD 255	25500	1530	901	1/2"	20	432×495×989								
OSD 365	36500	2190	1289	1/2"	20	432×495×989								
OSD 510	51000	3060	1801	1/2"	20	990×520×989								
OSD 710	71000	4260	2507	1/2"	20	990×520×989								

Complete compressor room solutions





Since 1901 the Chicago Pneumatic name has represented reliability and attention to customer needs, with construction, maintenance and production tools and compressors designed for specific industrial applications. Today, Chicago Pneumatic has a global reach, with local distributors around the world.

Our people start every single day with a passion to research, develop, manufacture and deliver new products that are meant to meet your needs not only today, but tomorrow as well. To learn more, visit **www.cp.com**.

For more information, please contact your CP partner:

Use only authorized parts. Any damage or malfunction caused by the use of unauthorized parts is not covered by Warranty or Product Liability.

