

# membrane compressed air dryers

flow capacity: 3.2 to 74.2 scfm (5.5 to 126 Nm<sup>3</sup>/hr)

## "Class 4 air is acceptable for 95% of our plant, but a few processes needed drier air. The M<sup>1</sup> is the perfect solution."

a research laboratory - southwestern US

Clean, dry compressed air is essential in every efficient and profitable manufacturing operation worldwide.

Ambient air contains high levels of moisture, dust, hydrocarbons and other contaminants and, when left untreated, the results can be corrosion, bacteria, mold growth and freezing water within your compressed air lines. This contamination can cause damage to downstream equipment and lead to increased maintenance, downtime and product spoilage.

While compressed air filters will remove solid particulate, liquids and aerosols, they cannot remove the moisture that remains in the form of vapor. This vapor condenses into liquid water throughout your compressed air system as the pressure and temperature of the compressed air changes.

## nano M<sup>1</sup> membrane compressed air dryers

- air stream from 100°F to 55°F to ensure a continuous supply of dry air
- for a broad range of installations and operating conditions



• removal of water vapor by lowering the pressure dew point of your compressed • low pressure drop and reduced purge air use lower the costs of producing dry air • designed for the most demanding applications the M<sup>1</sup> membrane dryer is suitable


### **BENEFITS**

#### energy efficient

• designed for minimal pressure drop and optimized for the highest drying efficiency

#### choice of performance

• with seven model sizes and two grades of membrane available, the M<sup>1</sup> membrane dryer has a wide performance range to offer you the exact level of dry air required to meet your needs



#### safe & reliable

• requiring no electrical power for operation, the M<sup>1</sup> membrane dryer is suitable for installation in hazardous areas

#### easy to maintain

• with no moving or wearing parts the M<sup>1</sup> membrane dryer only requires that the inlet filters be serviced over its life



#### designed for demanding applications

- provides clean, dry compressed air in environments with strict safety or environmental requirements such as low flow environments, noise and corrosion sensitive areas, areas without electrical supply and locations with explosion proof requirements.
- the perfect design for environments with space restrictions, widely fluctuating temperatures or high vibration areas

#### easy to install

• with 2 grades of inlet filtrations included and multiple installation orientation possibilities the M<sup>1</sup> is ready for your installation



## HOW IT WORKS

A membrane compressed air dryer consists of thousands of hollow fibers sealed inside a hollow tube. The membranes have an innovative surface coating that allows for water to permeate through the fibers while the compressed air remains. The air stream is consequently dried because the water escapes. This dry air will have a dew point that is lowered up to 100°F compared to the original membrane dryer inlet dew point conditions. The membrane is able to work continuously by using a portion of the dried are to purge the moisture removed out of the system through the exhaust vents.

after being purified by the included inlet filters the wet air enters the bottom endcap through one of the (2) available inlet connections



air then travels through the membrane bundle

as wet compressed air passes through

the membrane bundle water vapor permeates through the membrane wall while the air remains inside the membrane tubes

the straight path though the tubes ensures a minimal pressure drop and proprietary membrane coating minimizes air leakages

as the dry air exits the membrane tube bundle as small portion of the air is used to purge the water from the membrane

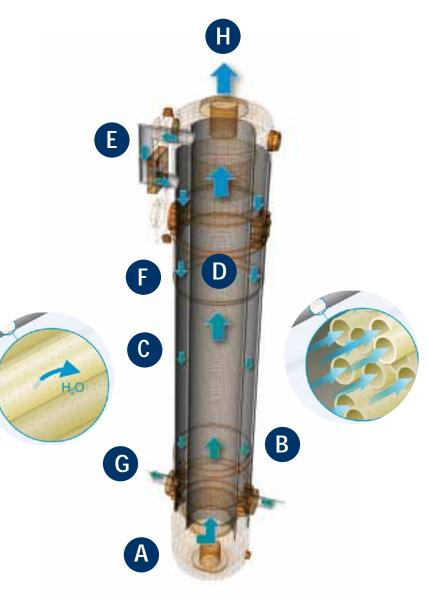
the purge air passes by the outside of the membrane tubes removing the moisture



the wet purge air then exits the dryer through the 2 exhaust vents



dry air ready for use



www.n-psi.com

## **FEATURES**

#### full range gives you exact air type required

- the 55F range ensures suppression of 55°F, producing an outlet air dew point of 40°F which is similar to refrigerated air dryers at reference conditions
- for even dryer air the 100F range lowers the inlet dew point by 100°F, producing sub freezing pressure dew points at the reference conditions

#### advanced fiber technology

• thousands of hollow fibers with a unique inner coating increases separation efficiency between the water vapor and air, giving unprecedented low air leakage and lowest purge air loss

#### optimal inlet air quality

• two pre-filters with all interconnection components included as standard

#### versatile for maximum flexibility

• inlet and outlet caps allow filters and dryer to be mounted horizontally or vertically

#### requires no electrical power

- can be easily installed in remote or mobile applications
- the product can be installed in areas with hazardous classifications

#### options

- purge air stop saves purge when no air consumption is present
- wall mounting kits for ease of installation



dryer model	pressure dew point suppression	inlet & outlet			dimensions (inches)			approx. weight	filtration <sup>(2)</sup>
	°F	NPT (F)	scfm	Nm³/h	А	В	С	lbs	pre filters
DHM 0005 55F	57.6	1⁄2"	6.4	10.8	5.8	2.2	20.9	6.6	NF 0050 M1/M01
DHM 0010 55F	57.6	1/2"	10.6	18	5.8	2.2	20.9	6.6	NF 0050 M1/M01
DHM 0020 55F	57.6	1⁄2"	19.1	32.4	6.8	3.1	28.9	8.8	NF 0050 M1/M01
DHM 0030 55F	57.6	1/2"	29.7	50.4	6.8	3.1	28.9	9.3	NF 0050 M1/M01
DHM 0040 55F	57.6	1⁄2"	40.3	68.4	7.6	3.9	27.9	11.7	NF 0050 M1/M01
DHM 0050 55F	57.6	1/2"	53	90	7.6	3.9	27.9	12.6	NF 0050 M1/M01
DHM 0075 55F	57.6	1⁄2"	74.2	126	8.6	4.9	28.8	17.4	NF 0070 M1/M01
DHM 0003 100F	99	1⁄2"	3.2	5.4	5.8	2.2	28.1	6.6	NF 0050 M1/M01
DHM 0007 100F	99	1⁄2"	7.4	12.6	5.8	2.2	40.2	7.1	NF 0050 M1/M01
DHM 0013 100F	99	1/2"	12.7	21.6	6.8	3.1	42.4	10.4	NF 0050 M1/M01
DHM 0019 100F	99	1⁄2"	19.1	32.4	6.8	3.1	42.4	10.4	NF 0050 M1/M01
DHM 0028 100F	99	1/2"	27.5	46.8	7.6	3.9	42.4	13.4	NF 0050 M1/M01
DHM 0036 100F	99	1⁄2"	36	61.2	7.6	3.9	42.4	13.4	NF 0050 M1/M01
DHM 0055 100F	99	1/2"	55.1	93.6	8.6	4.9	43.8	21.4	NF 0070 M1/M01

#### specifications

minimum / maximum operating pressure range

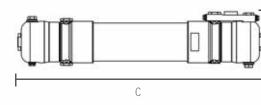
minimum / maximum ambient temperature

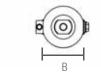
minimum / maximum inlet temperature

(1) rated flow capacity: compressed air dryer inlet: 101.5 psig and 95°F; ambient air temperature: 77°F: 100% RH. For all other conditions consult sizing program or contact support@n-psi.com

(2) dryer includes M1 and M01 pre filters as standard (shipped loose with mounting fittings)

(3) technical specifications subject to change without notice. Direct inquiries to support@n-psi.com or contact 704.897.2182





## **SPECIFICATIONS**

standard
53 to 203 psig
33.8 to 150.8°F
33.8 to 150.8°F



www.n-psi.com

## **EXPERIENCE. CUSTOMER. SERVICE.**

Leading edge technology and hundreds of years of *experience*...nano-purification solutions, your world-class manufacturer of state-of-the-art compressed air and gas solutions to industry.

Our commitment at nano is to work alongside our *customers* and provide unique solutions with the highest quality products to solve your specific challenges.

A wealth of experience and leading edge products are only part of the equation. nano recognize that world-class customer *service* is the most important component to any successful business.



#### DESIGN

Our experienced team of design engineers are always looking for new and unique technologies and products to bring you the highest level of performance and lowest overall operating cost.

#### RESEARCH & DEVELOPMENT

Our R&D team endeavor to provide solutions that go beyond developing an existing product. They are continually researching new technologies which can provide unique advantages over competitive offerings.





### MANUFACTURE

The reliable and energy saving nano M<sup>1</sup> range of membrane air dryers are manufactured to the highest standards of build quality to ensure equipment reliability and high levels of performance.

#### ENVIRONMENTALLY FRIENDLY

Through both product development and manufacturing, we strive to produce high quality products compliant to both local and global environmental legislation. Reduction of carbon footprint through energy saving products and use of environmentally friendly components are our commitment to you.



©2022 Air and Gas Solutions LLC publication ref. n-psi-M1-2022-01-us



nano-purification solutions charlotte, north carolina united states

nano-purification solutions new bethlehem, pennsylvania united states

nano-purification solutions st. catharines, ontario canada

nano-purification solutions gateshead, tyne and wear united kingdom

nano-purification solutions erkelenz, germany

tel:	704.897.2182
fax:	704.897.2183
email:	support@n-psi.com
web:	www.n-psi.com

www.n-psi.com